AT

EMAAR BEACHFRONT

TOWER 2

FLOOR PLAN

# EMAAR BEACHFRONT

TOWER 2

## 2 BEDROOM

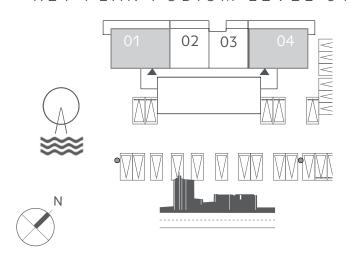
#### UNIT 01 | LEVEL PODIUM 01-05

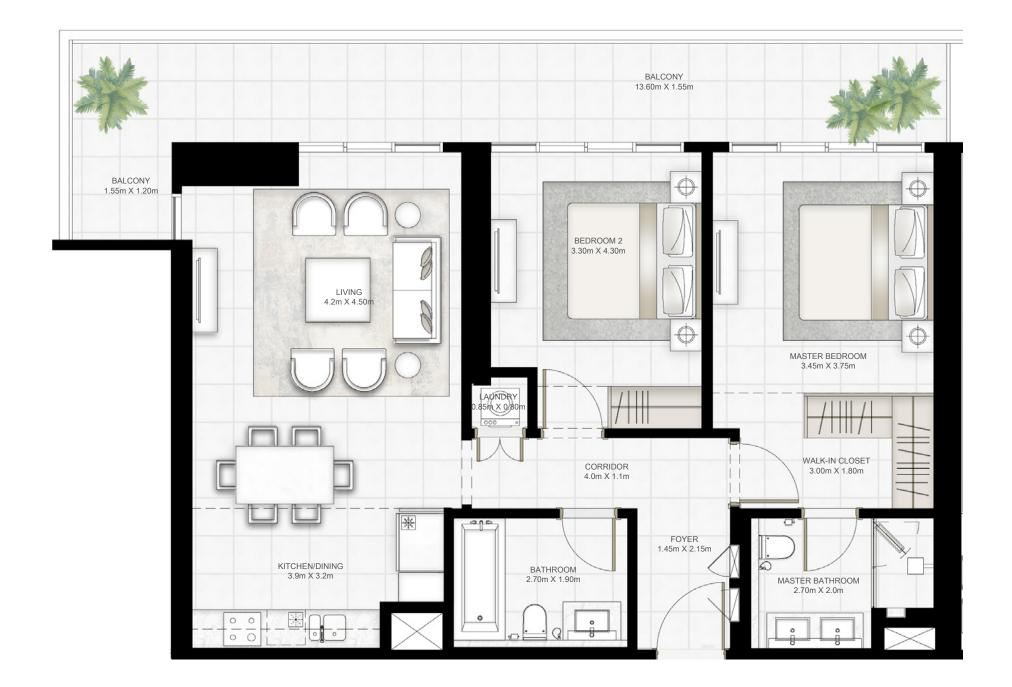
SUITE AREA	1004.60 SQ.FT.	93.33 SQ.M.
BALCONY AREA	259.30 SQ.FT.	24.09 SQ.M.
TOTAL AREA	1263.90 SQ.FT.	117.42 SQ.M

#### UNIT 04 | LEVEL PODIUM 01-05

SUITE AREA	1004.49 SQ.FT.	93.32 SQ.M.
BALCONY AREA	257.90 SQ.FT.	23.96 SQ.M.
TOTAL AREA	1262.39 SQ.FT.	117.28 SQ.M.

#### KEY PLAN PODIUM LEVEL 01-05







S	UN	R	ISE	В	А	}

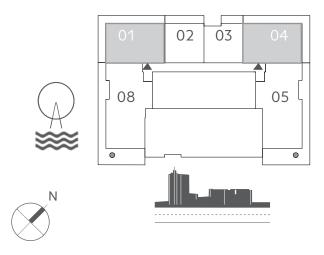
# EMAAR BEACHFRONT

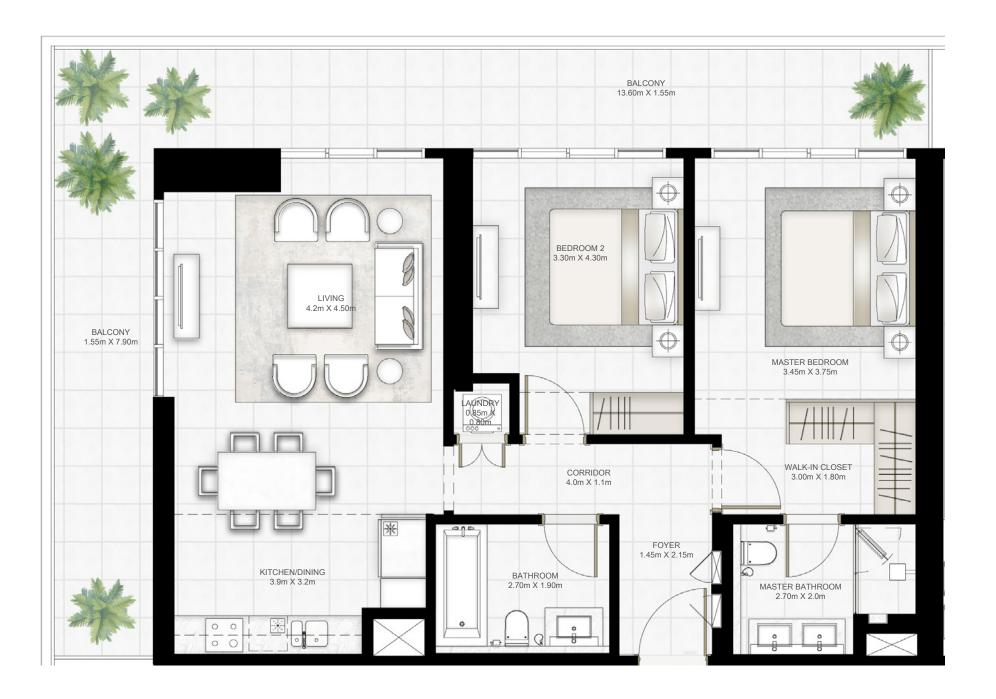
TOWER 2

## 2 BEDROOM

UNIT 01&04 | LEVEL o1

SUITE AREA	1007.61 SQ.FT.	93.61 SQ.M.
BALCONY AREA	378.03 SQ.FT.	35.12 SQ.M.
TOTAL AREA	1385.64 SQ.FT.	128.73 SQ.M.







# 

# EMAAR BEACHFRONT

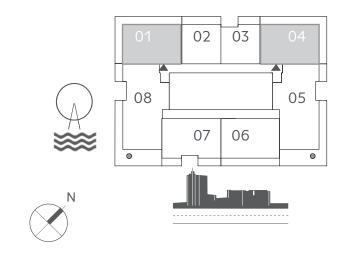
TOWER 2

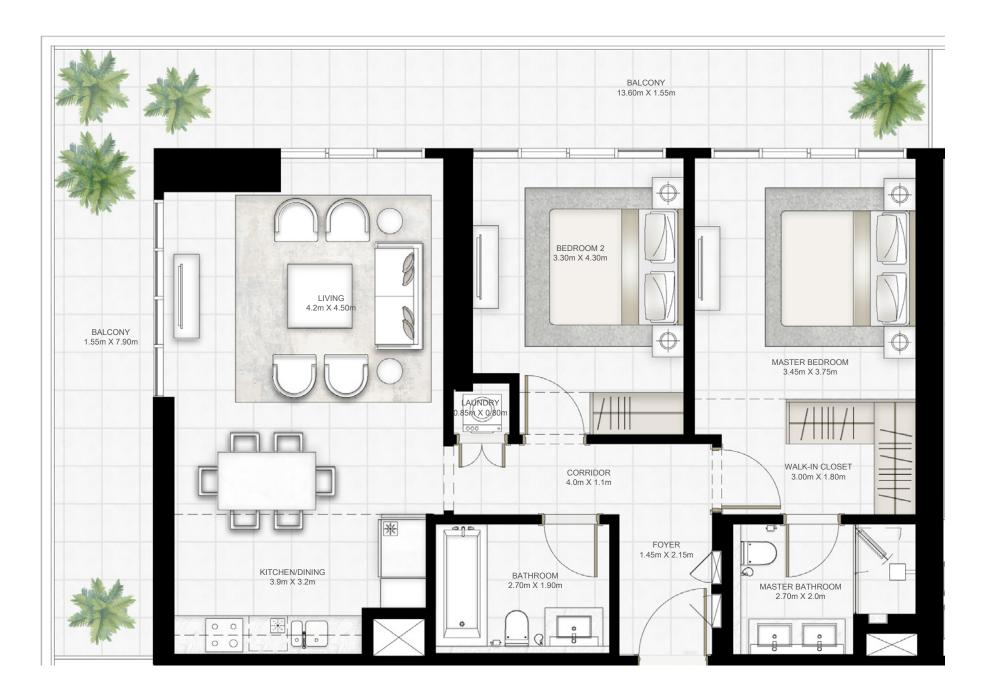
## 2 BEDROOM

UNIT 01&04 | LEVEL 02-17 & 19-25

SUITE AREA	1007.61 SQ.FT.	93.61 SQ.M.
BALCONY AREA	386.21 SQ.FT.	35.88 SQ.M.
TOTAL AREA	1393.82 SQ.FT.	129.49 SQ.M.

KEY PLAN LEVEL 02-17 & 19-25







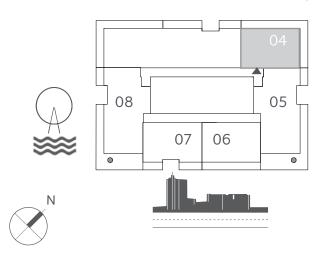
## EMAAR BEACHFRONT

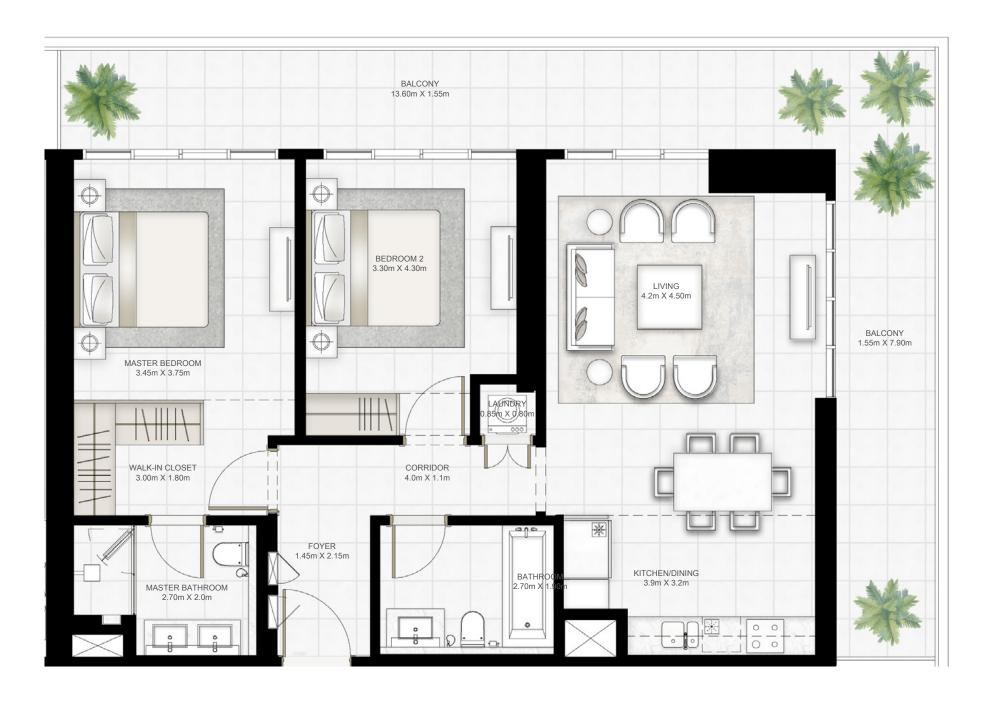
TOWER 2

## 2 BEDROOM

UNIT 04 | LEVEL 26

SUITE AREA	1005.35 SQ.FT.	93.40 SQ.M.
BALCONY AREA	386.21 SQ.FT.	35.88 SQ.M.
TOTAL AREA	1391.56 SQ.FT.	129.28 SQ.M.







# EMAAR BEACHFRONT

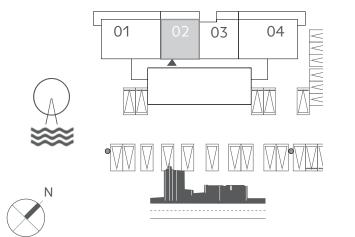
TOWER 2

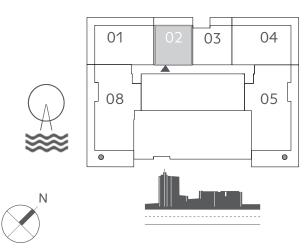
# IBEDROOM

#### UNIT 02 | LEVEL of & PODIUM 01-05

SUITE AREA	672.21 SQ.FT.	62.45 SQ.M.
BALCONY AREA	137.46 SQ.FT.	12.77 SQ.M.
TOTAL AREA	809.67 SQ.FT.	75.22 SQ.M.

#### KEY PLAN PODIUM LEVEL 01-05









# EMAAR BEACHFRONT

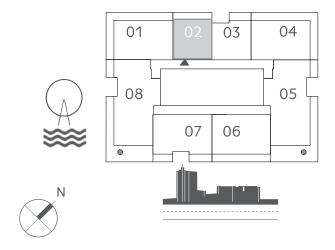
TOWER 2

# IBEDROOM

UNIT 02 | LEVEL 02-17&19-25

SUITE AREA	672.21 SQ.FT.	62.45 SQ.M.
BALCONY AREA	141.01 SQ.FT.	13.10 SQ.M.
TOTAL AREA	813.22 SQ.FT.	75.55 SQ.M.

#### KEY PLAN LEVEL 02-17&19-25







# SUNRISE BAY ———————— EMAAR BEACHFRONT

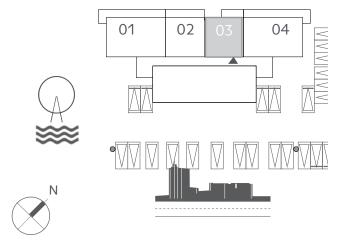
TOWER 2

## IBEDROOM

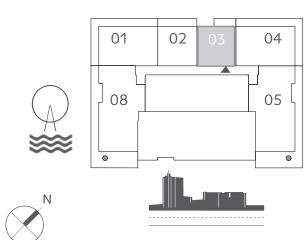
UNIT 03 | LEVEL 01-17& 19-25 & PODIUM 01-05

SUITE AREA	651.32 SQ.FT.	60.51 SQ.M.
BALCONY AREA	75.67 SQ.FT.	7.03 SQ.M.
TOTAL AREA	726.99 SQ.FT.	67.54 SQ.M.

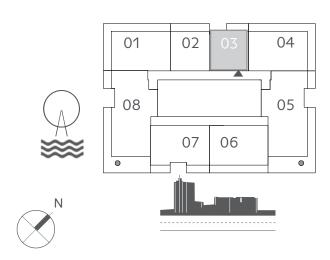








KEY PLAN LEVEL 02-17&19-25







\_\_\_\_\_ AT \_\_\_\_

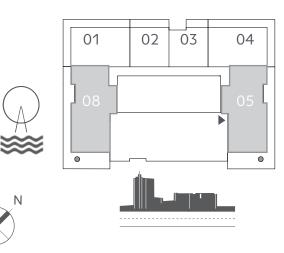
# EMAAR BEACHFRONT

TOWER 2

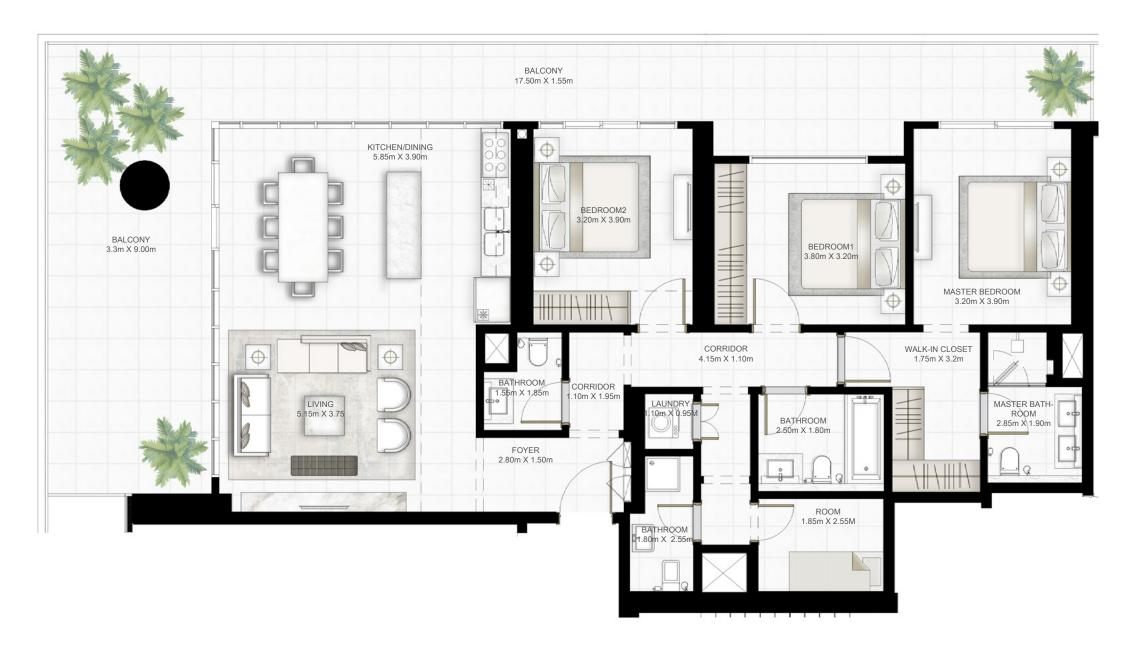
## 3 BEDROOM

UNIT 05&08 | LEVEL oI

SUITE AREA	1518.14 SQ.FT.	141.04 SQ.M.
BALCONY AREA	667.90 SQ.FT.	62.05 SQ.M.
TOTAL AREA	2186.04 SQ.FT.	203.09 SQ.M.









## EMAAR BEACHFRONT

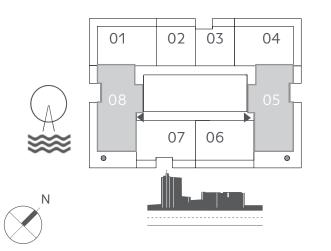
TOWER 2

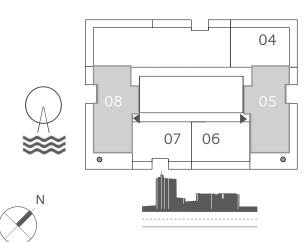
## 3 BEDROOM

UNIT 05&08 | LEVEL 02-17 & 19-26

SUITE AREA	1518.14 SQ.FT.	141.04 SQ.M.
BALCONY AREA	574.69 SQ.FT.	53.39 SQ.M.
TOTAL AREA	2092.83 SQ.FT.	194.43 SQ.M.

#### KEY PLAN LEVEL 02-17 & 19-25











# EMAAR BEACHFRONT

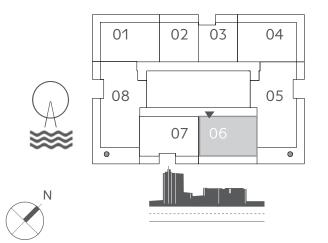
TOWER 2

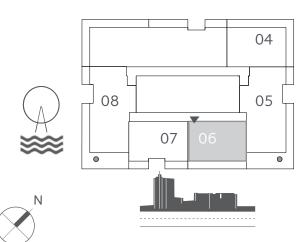
## 2 BEDROOM

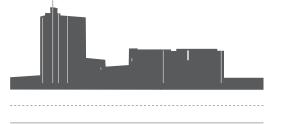
UNIT 06 | LEVEL 02-17 & 19-26

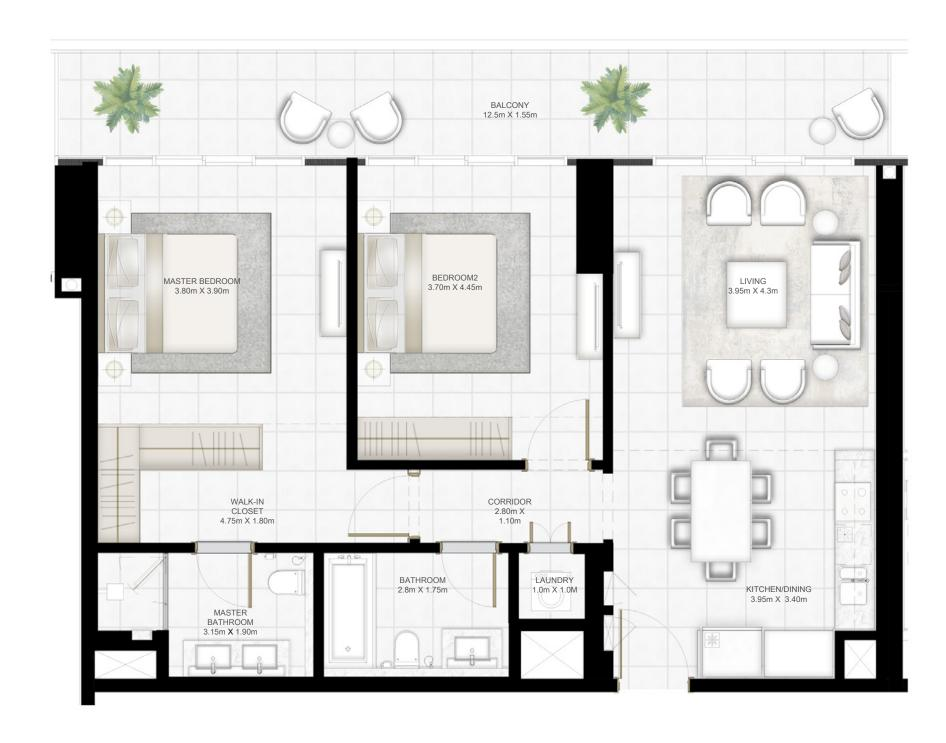
SUITE AREA	1015.14 SQ.FT.	94.31 SQ.M.
BALCONY AREA	219.48 SQ.FT.	20.39 SQ.M.
TOTAL AREA	1234.62 SQ.FT.	114.70 SQ.M.

#### KEY PLAN LEVEL 02-17 & 19-25











# EMAAR BEACHFRONT

TOWER 2

## 2 BEDROOM

UNIT 07 | LEVEL 02-17 & 19-26

SUITE AREA	992.86 SQ.FT.	92.24 SQ.M.
BALCONY AREA	159.95 SQ.FT.	14.86 SQ.M.
TOTAL AREA	1152.81 SQ.FT.	107.10 SQ.M.

#### KEY PLAN LEVEL 02-17 & 19-25

